

NO.	Description	Date	,

The information contained herein is the proprietary property of ERIE METAL SPECIALTIES, INC. No portion of it may be reproduced by any means or used in any form accept for the purpose for which it was intended. All rights of design and invention are hereby reserved.

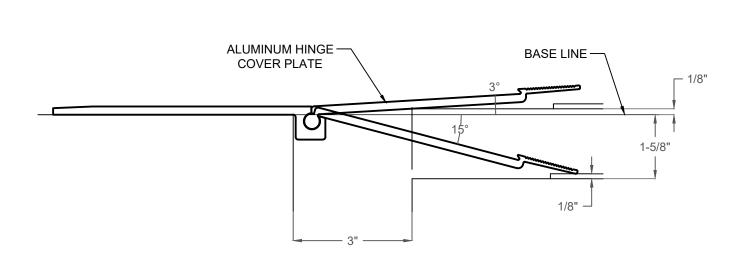


13311 Main Road \* Akron \* New York \* 14001 Phone: (716) 542-3991 \* Fax: (716) 542-3996 \* E-mail: sales@eriemetal.com

PROJECT:

TITLE: EFA150-125 Single Wing Infill Hinged System

Detailed by:	Date:
BAF	10/21/17
Checked by:	Date:
SLP	10/21/17
Scale:	EMS Job #:
NTS	
Sheet No.:	Drawing No.:
1 of 1	EFA150125



# **EFA150-125 VERTICAL MOVEMENT**

### FLOOR-TO-FLOOR SINGLE WING INFILL HINGED SYSTEM

EXPOSED FINISH: MILL

HORIZONTAL MOVEMENT: +/- 5/8" [16mm]

VERTICAL MOVEMENT (@ 3" NOM. J.O.): + 1/8" [4mm], - 1 5/8" [41mm]

STOCK LENGTHS: 10'-0"

INFILL: 1/8" [3mm]

PRODUCT	Application	Joint Size @ Mean T°F	Exposed Sight Line	Infill Height	Total Movement IN (MM)
EFA150-125	Floor-Floor	3.00" (76)	1.50" (38)	0.125" (3)	1.25" (32)

NO.	Description	Date	Ву

The information contained herein is the proprietary property of ERIE METAL SPECIALTIES, INC. No portion of it may be reproduced by any means or used in any form accept for the purpose for which it was intended. All rights of design and invention are hereby reserved.

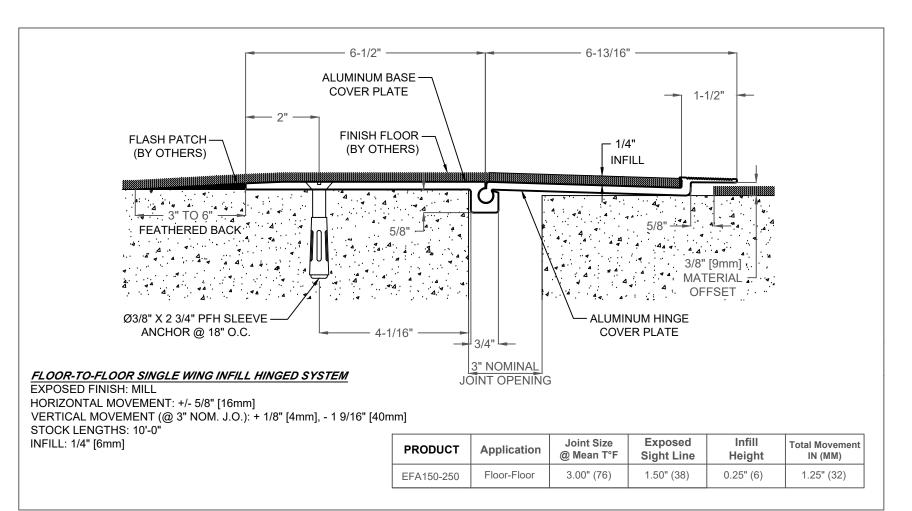


13311 Main Road \* Akron \* New York \* 14001 Phone: (716) 542-3991 \* Fax: (716) 542-3996 \* E-mail: sales@eriemetal.com

PROJECT:

TITLE: EFA150-125 Single Wing Infill Hinged System - Vertical Movement Detail

Detailed by:	Date:
BAF	10/21/17
	D. I
Checked by:	Date:
SLP	10/21/17
Scale:	EMS Job #:
NTS	
Sheet No.:	Drawing No.:
1 of 1	EFA150125
. 01 1	2.71.00120



NO.	Description	Date	Ву

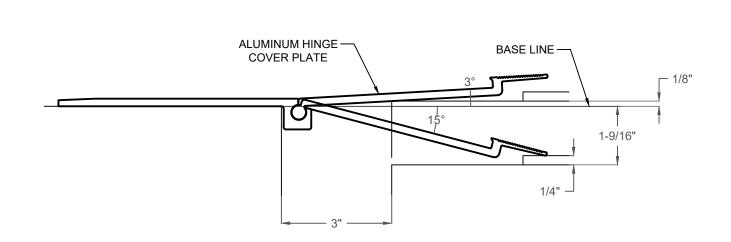
The information contained herein is the proprietary property of ERIE METAL SPECIALTIES, INC. No portion of it may be reproduced by any means or used in any form accept for the purpose for which it was intended. All rights of design and invention are hereby reserved.



13311 Main Road \* Akron \* New York \* 14001 Phone: (716) 542-3991 \* Fax: (716) 542-3996 \* E-mail: sales@eriemetal.com

PROJECT:	
TITLE: EFA150-250 Single Wing Infill Hinged System	

Date:	
10/21/17	
Date:	
Date:	
10/21/17	
EMS Job #:	
Drawing No.:	
EFA150250	



**EFA150-250 VERTICAL MOVEMENT** 

## FLOOR-TO-FLOOR SINGLE WING INFILL HINGED SYSTEM

**EXPOSED FINISH: MILL** 

HORIZONTAL MOVEMENT: +/- 5/8" [16mm]

VERTICAL MOVEMENT (@ 3" NOM. J.O.): + 1/8" [4mm], - 1 9/16" [40mm]

STOCK LENGTHS: 10'-0"

INFILL: 1/4" [6mm]

PRODUCT	Application	Joint Size @ Mean T°F	Exposed Sight Line	Infill Height	Total Movement IN (MM)
EFA150-250	Floor-Floor	3.00" (76)	1.50" (38)	0.25" (6)	1.25" (32)

NO.	Description	Date	Ву

The information contained herein is the proprietary property of ERIE METAL SPECIALTIES, INC. No portion of it may be reproduced by any means or used in any form accept for the purpose for which it was intended. All rights of design and invention are hereby reserved.

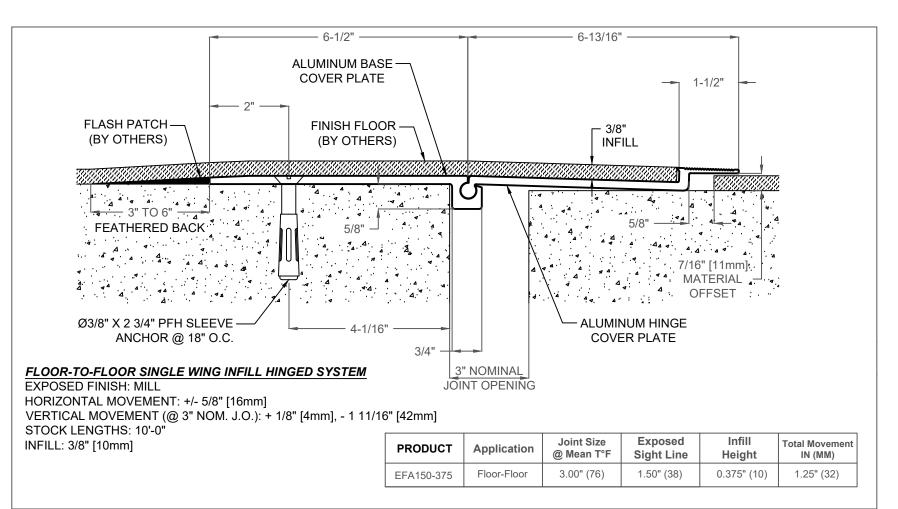


13311 Main Road \* Akron \* New York \* 14001 Phone: (716) 542-3991 \* Fax: (716) 542-3996 \* E-mail: sales@eriemetal.com

PROJECT:

TITLE: EFA150-250 Single Wing Infill Hinged System - Vertical Movement Detail

Detailed by:	Date:
BAF	10/21/17
Checked by:	Date:
SLP	10/21/17
Scale:	EMS Job #:
NTS	
Sheet No.:	Drawing No.:
1 of 1	EFA150250



NO.	Description	Date	Ву

The information contained herein is the proprietary property of ERIE METAL SPECIALTIES, INC. No portion of it may be reproduced by any means or used in any form accept for the purpose for which it was intended. All rights of design and invention are hereby reserved.

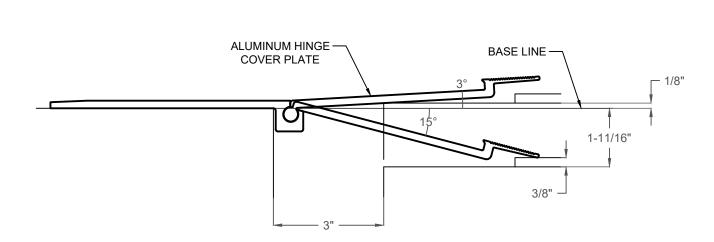


13311 Main Road \* Akron \* New York \* 14001 Phone: (716) 542-3991 \* Fax: (716) 542-3996 \* E-mail: sales@eriemetal.com

PROJECT:

TITLE: EFA150-375 Single Wing Infill Hinged System - Vertical Movement Detail
---

Detailed by:	Date:
BAF	10/21/17
Checked by:	Date:
SLP	10/21/17
Scale:	EMS Job #:
NTS	
Sheet No.:	Drawing No.:
1 of 1	EFA150375



# **EFA150-375 VERTICAL MOVEMENT**

### FLOOR-TO-FLOOR SINGLE WING INFILL HINGED SYSTEM

**EXPOSED FINISH: MILL** 

HORIZONTAL MOVEMENT: +/- 5/8" [16mm]

VERTICAL MOVEMENT (@ 3" NOM. J.O.): + 1/8" [4mm], - 1 9/16" [40mm]

STOCK LENGTHS: 10'-0"

INFILL: 3/8" [10mm]

PRODUCT	Application	Joint Size Exposed Infill  @ Mean T°F Sight Line Height			Total Movement IN (MM)
EFA150-375	Floor-Floor	3.00" (76)	1.50" (38)	0.375" (10)	1.25" (32)

NO.	Description	Date	Ву

The information contained herein is the proprietary property of ERIE METAL SPECIALTIES, INC. No portion of it may be reproduced by any means or used in any form accept for the purpose for which it was intended. All rights of design and invention are hereby reserved.



13311 Main Road \* Akron \* New York \* 14001 Phone: (716) 542-3991 \* Fax: (716) 542-3996 \* E-mail: sales@eriemetal.com

PROJECT:

TITLE: EFA150-375 Single Wing Infill Hinged System - Vertical Movement Detail

Detailed by:	Date:	
BAF	10/21/17	
Checked by:	Date:	
SLP	10/21/17	
Scale:	EMS Job #:	
NTS		
Sheet No.:	Drawing No.:	
1 of 1	EFA150375	